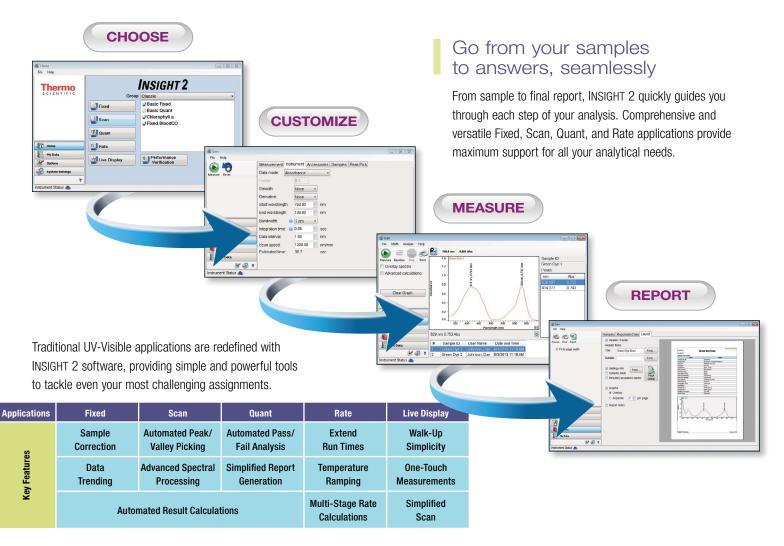


# Comprehensive solutions Simplified workflows



## Accelerate your analysis

No matter how you use your UV-Visible spectrophotometer, from simple measurements to the most sophisticated research studies, Thermo Scientific™ INSIGHT™ 2 software helps you reach answers consistently and with unprecedented speed. Build your own QA/QC procedures to remove costly manual operations and increase your laboratory productivity. Delivered in the language you prefer with the simple, effective tools you need to achieve regulatory compliance or accelerate your research studies; INSIGHT 2 software enhances your UV-Vis spectrophotometer.





#### Simplify your workflow

with automated calculations and result analysis

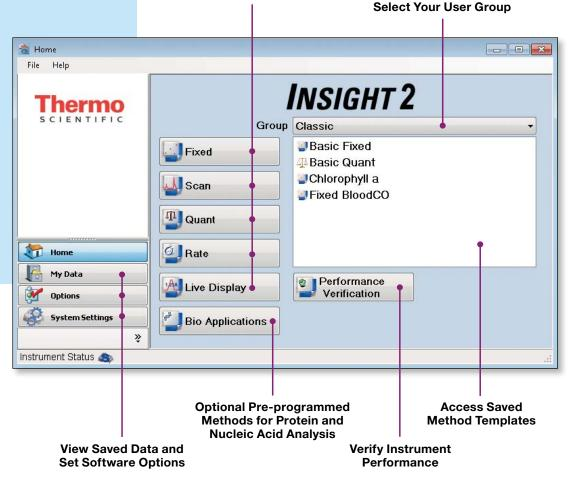
Minimize errors and increase productivity in your laboratory by letting INSIGHT 2 software perform method calculations and analyses for you. Automatically:

- Calculate standard concentration values from measured weights/volumes
- Correct results for standard and sample properties and preparations steps
- Apply user-defined equations to sample results
- Perform simple statistical analyses including mean, standard deviation and %RSD
- Determine Pass/Fail results according to your method specifications

## Personalize your home screen

the way you work

A customizable Home screen conveniently puts your assays and methods right in front of you for immediate access. Organize your laboratory with custom user groups that allow you to hide or display applications and methods to match each group's needs and proficiency. Users can go directly to the methods they use every day and start collecting data instantly.



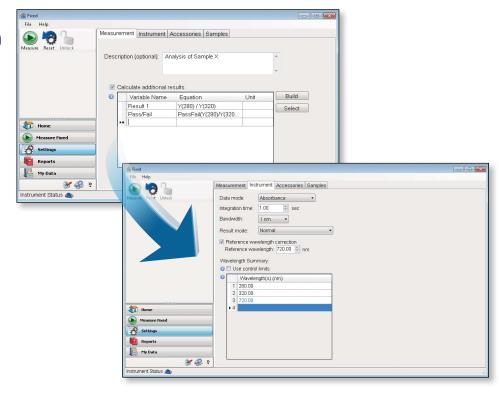
**Select from Five Standard** 

**Application Types** 

### Move your procedures from paper to automation

Setting up your experiments is easy with the step-by-step design of INSIGHT 2 software. Organized to think the way you do, INSIGHT 2 intuitively guides you through the set-up process.

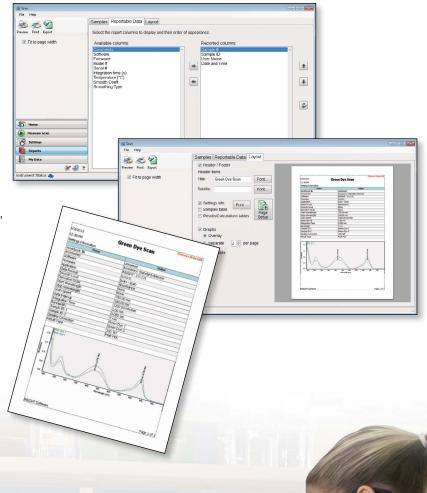
- Sequentially displayed settings tabs move you quickly from start to finish
- Experimental options and settings are logically grouped so you can find them easily
- Built-in intelligence pre-fills dependent selections for added simplicity
- Informational tips available throughout the software provide you with added assistance when you need it



## Customize reports to fit your needs

Composing detailed reports is effortless with INSIGHT 2 report configuration options. Select the information you want to include and a customized report is generated automatically. Or, export your results for later retrieval in a format that is convenient for you.

- Define global report settings to automatically include your company's name and logo, time and date stamps, footers and page numbering on every report
- Choose to display your sample and method information, tables, graphs and experimental notes as desired for added flexibility
- Quickly adjust your tables and graphs to maximize space with a convenient Fit to Page Width option
- Export your results quickly and conveniently as \*.xml,
   \*.csv or \*.tsv files for use in other software platforms



## Integrate accessories into your workflow

Complete control of automated accessories provides superior performance for advanced sample handling requirements. Calibration and alignment tools ensure your accessories are performing optimally every time.

 Control and monitor the temperature of your reactions in up to 8 positions with supported temperature control accessories

 Gain full confidence in your results with hands-free performance verification and accessory calibration modules for your SMART Sipper or Linear 8-cell Changer accessory

 Perform your high-throughput activities with ease using a programmable sipper, cell changer or autosampler accessory



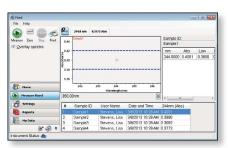
#### Choose the best fit for your application

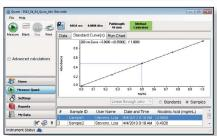
from QA/QC to research

Powerful analytical tools embedded in INSIGHT 2 empower users to interpret analytical information instantly. Specialized display options let you view results the way you want for more effective data analysis.

#### Streamline QA/QC analysis

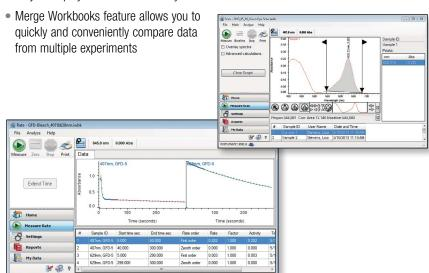
- Automated result calculation options eliminate your manual calculations and reduce user error
- Detailed graphical displays of calibration curves and sample run charts provide quick, visual checks of your system suitability and data trends
- Control limits and automated Pass/Fail interpretation provide you immediate compliance results
- Perform multiple calculations and extract parameters in Scanning Quant to create a complete analytical picture, improving your method development experience





#### Simplify your research applications

- A multitude of data collection options and graphing features, including 3-D viewing, are available to you for maximum flexibility in your experiments
- Pre-programmed peak analysis and convenient spectral processing tools aid in your sample identification and quantitation for scanning measurements
- Multi-staged curve fitting and consecutive reaction modes provide you with comprehensive data fitting options for your kinetics experiments
- Sophisticated math analysis functions including derivatives and smoothing let you display data in the format you need






#### Quickly measure and preview your sample

The Live Display feature in INSIGHT 2 offers walk-up simplicity for real-time single wavelength measurements or quick identification of a sample peak. Display your results in absorbance or transmittance mode and print them for your experimental records.





#### **Ensure consistency**

#### of your instrument performance

Ensure the accuracy and reliability of your QA/QC data while improving the efficiency of your laboratory with hands-free performance verification. Combine one of our Calibration Validation Carousels (CVCs) with INSIGHT 2 software to minimize errors and instrument downtime.

- Automated testing can save more than four hours of your analyst's time, improving the productivity of your laboratory
- Automatic CVC identification and file matching eliminate your transcription activities and return results that are ready for sign-off when tests are complete
- Traceable standards provide you with compliance to industry guidelines and regulations for both industrial and pharmaceutical laboratories

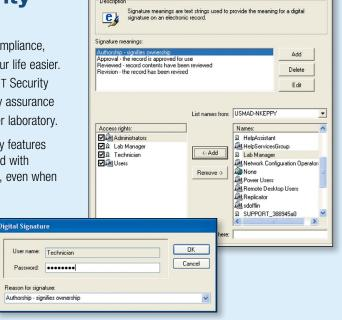
Signature Meanings

#### **Enforce data security**

#### of your electronic records

If your laboratory requires 21 CFR Part 11 compliance, INSIGHT Security software is here to make your life easier. Using the same easy-to-use interface, INSIGHT Security software combines security and data integrity assurance with the versatility required for your multi-user laboratory.

- Seamless integration with Windows security features ensures that any changes to files associated with INSIGHT Security are monitored and logged, even when the software is not running
- Simple, straightforward user maintenance with Thermo Scientific Security Administration (TSA) allows administrators to manage your users' access and privileges from one central server location



#### LANGUAGE SUPPORT

















Spanish



www.thermofisher.com/uv-vis

©2016 Thermo Fisher Scientific Inc. All rights reserved. All trademarks are the property of Thermo Fisher Scientific and its subsidiaries Specifications, terms and pricing are subject to change. Not all products are available in all countries. Please consult your local sales representative for details.

